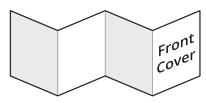
There are two ways to make this book up

Zigzag Book

1 Fold in half lengthwise.



2 Fold into a zigzag.



3 Close into a flat zigzag.



Cut Top Book

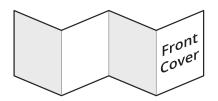
1 Fold in half lengthwise.



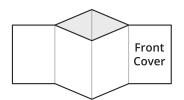
3 Cut along the dashed line.



2 Fold into a zigzag then open flat.



4 Fold lengthwise then push out sides as shown.



Front Cover

5 Fold into a book.

PhonicsPlay

Phase 3 Week 11 - Friday - Apply Copyright © PhonicsPlay Ltd

	Name:
	Town Book